PERCEPTION STUDIES: 1.4.2



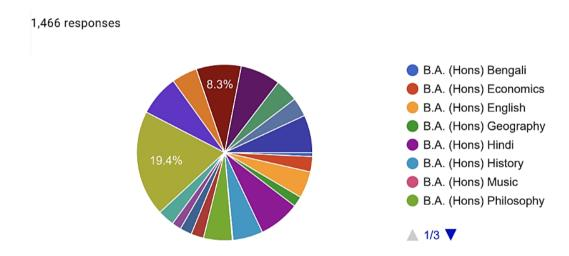
AQAR: 2022 - 2023



Link to relevant page on college website: https://www.mirandahouse.ac.in/iqac/satisfactionsurveys.php

STUDENTS' PERCEPTION STUDY

In the total number of respondents, the share of the courses was as follows:



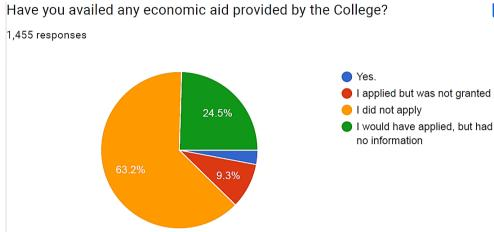
General perception/information

1. Accessibility towards economic aid provided by the college

Around 63.2% of the total respondents "did not apply" for any economic aid provided by the College. Around 9.3% of the total respondents "applied but was not granted". Around 24.5% of the total respondents mentioned that they "would have applied, but had no information". About 3% students who actually obtained economic aid provided by the College.

प्राचार्या/Principal मिरांडा सन्दर्भ/Miranda House दिल्ली विरविद्यालय/University of Delhi दिल्ली/Delhi-110 007

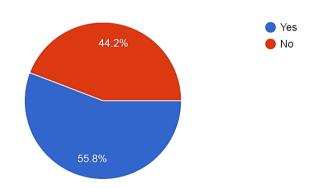




2. Membership of any Extra-curricular Society/ Club in college

About 55.8% of the respondents are members of at least one extracurricular society/club.

Are you a member of any Extra-curricular Society/ Club? 1,480 responses



Teaching-Learning

3. Curriculum framework and course content

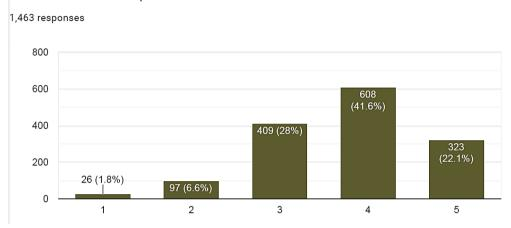
In response to the question "How would you rate the curriculum framework and course content in terms of width and depth?", around 63.7% of the respondents across all the courses has ranked the course content 4 or 5. About 8.4% students across the courses are not very satisfied with their course content and have ranked them either 1 or 2.

प्राचार्या/Principal मिराज हारू म्/Miranda House दिल्ली विश्वविद्यालय/University of Delhi दिल्ली/Delhi-110 007



How would you rate the curriculum framework and course content in terms of width and depth?

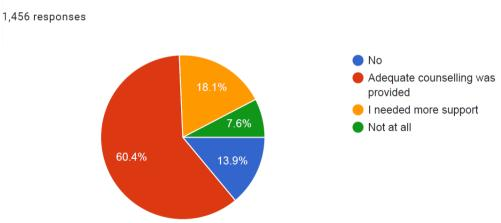




4. Counselling and mentorship:

While the maximum (more than 60.4%) students across the courses have accepted that adequate counselling was provided to help them to choose their optional papers, nearly 18.1% students have expressed their need for more support. Around 21.5% respondents have mentioned the mentoring or counselling was not available for choosing their elective papers.

Counselling and mentorship was provided by the Department/ College to help you choose optional papers, especially, Generic Electives (GEs).



Across all the courses majority of the respondents have expressed that the counselling was adequate.

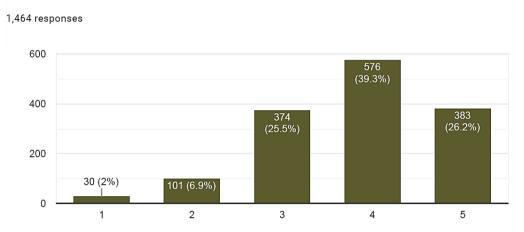
प्राचार्या/Principal मिरांडा हाक्प्ल/Miranda House दिल्ली विश्वविद्यालय/University of Delhi दिल्ली/Delhi-110 007



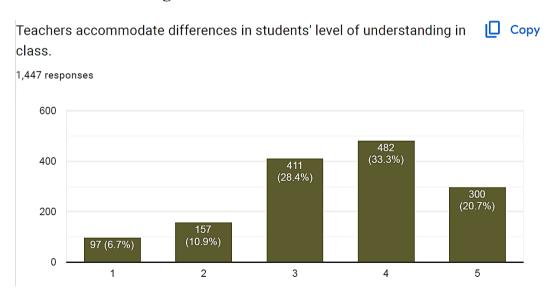
5. Preparedness of teachers for classes

About 6.55% respondents in total respondents have ranked teachers' preparedness for the classes either 4 or 5 (on a positively increasing scale of 1 to 5).

For the papers completed so far, how would you rate the preparedness of teachers for classes?



6. Academic Inclusiveness: accommodation of understanding-level differentials among students in classes



Nearly 54% of respondents perceive that teachers accommodate differences in students' level of understanding and ranked as 4 or 5.

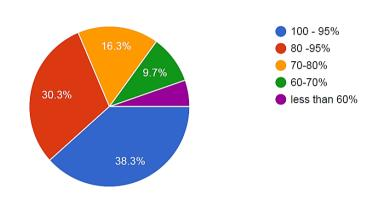
प्राचार्या/Principal मिरांडा हारूल/Miranda House दिल्ली विरविधालय/University of Delhi दिल्ली/Delhi-110 007



7. Syllabus coverage in class

How much of the syllabus was covered in classes?

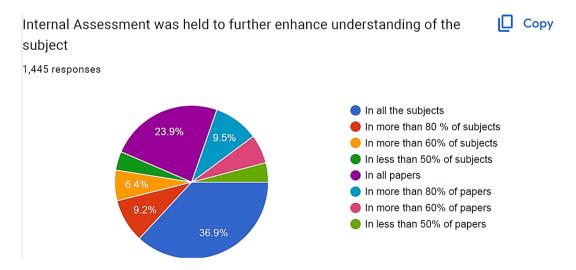
1,463 responses



Over 68.6% respondents have revealed that 80-100% syllabus was covered in classes.

8. Internal Assessment to help in understanding the subject

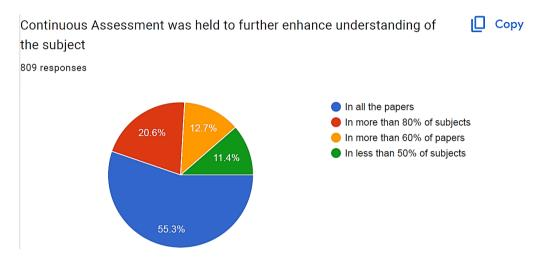
Most students agree that the internal assessments were held and that it enhanced their understanding of the subject.





9. Continuous Assessment to help in understanding the subject

Most students agree that the continuous assessments were held and that it enhanced their understanding of the subject.

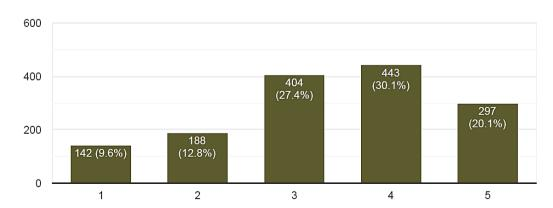


10. Rating of the use of teaching aids and ICT tools

About than 50.2% of the students have ranked the use of teaching aid and ICT tools 4 or 5 on a positively increasing scale of 1 to 5.

How would you rate the use of teaching aids and ICT tools in the class to Copy facilitate teaching?

1,474 responses



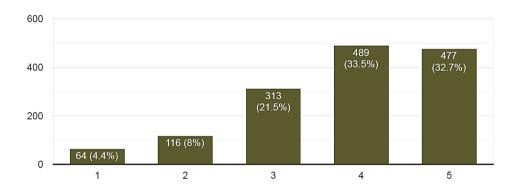


11. Learning opportunities through Seminars, conference, presentation, workshops etc.

About than 66.2% of the respondents have ranked the status of learning through seminars, conferences, presentations, workshops etc at the higher end, either 4 or 5 (on a positive scale of 1 to 5) in their courses. About 21.5% have ranked at 3.

Rate the learning opportunities provided through certificate courses, seminars, conferences, paper presentations, workshops etc. organized by the Department/ College?

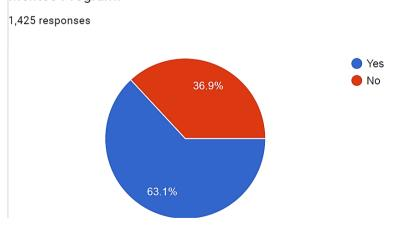
1,459 responses



12. Adequacy of Departmental Mentor-Mentee programme

More than 63.1% of the total respondents were under the view that the mentor-mentee programme provided by their department are adequate.

Adequate mentoring was provided under the Departmental Mentor-Mentee Program.

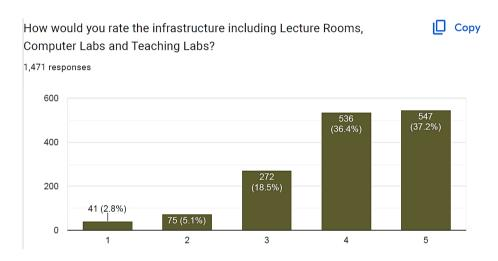


प्राचार्या/Principal मिरांडा हाज्ज/Miranda House दिल्ली विश्वविद्यालय/University of Delhi दिल्ली/Delhi-110 007



Infrastructure Related Feedback

13. Infrastructure including Lecture Rooms, Library, Computer Labs and Teaching Labs

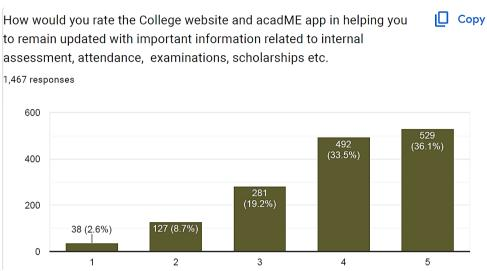


Over 73.6% of the students who found the infrastructure for teaching and learning as more than average. There are 2.8% students who consider the facilities less than satisfactory and rated the facilities as 1 on a scale of 1-5.

14. College website and acadME app in helping you to remain updated with important information related to internal assessment, attendance, examinations, scholarships etc.

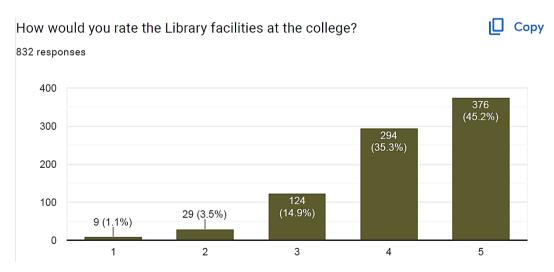
प्राचार्या/Principal मिरांडा सम्म्य/Miranda House दिल्ली विश्वविद्यालय/University of Delhi विल्ली/Delhi-110 007





About 69.6% students consider acadMe app as a useful resource in assisting them in completing their important academic related tasks like internal assessments, attendance, scholarships and examinations.

15. Library Facilities in College

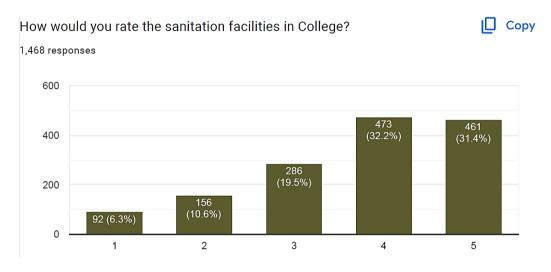


Nearly 80.5% students consider the library facilities of the college are above average and over 14.9% of them rate the same as average.

प्राचार्या/Principal मिरांडा हारू स/Miranda House दिल्ली विश्वविद्यालय/University of Delhi दिल्ली/Delhi-110 007

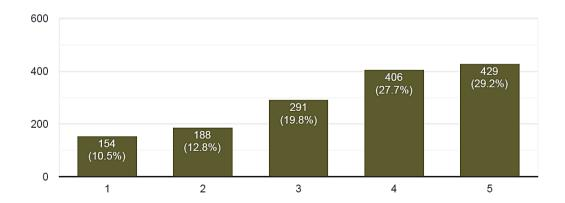


16. Washrooms in College



The washrooms in college were rated above average for being well equipped and comfortable by 63.6% of the students who responded to the survey.

17. Availability of clean drinking water

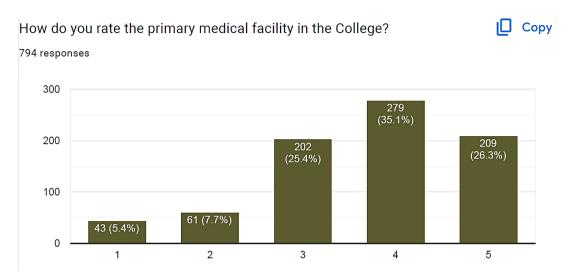


More than 56.9% students consider that college provides clean and safe drinking water.

प्राचार्या/Principal मिरांडा हाल्ल्य/Miranda House दिल्ली विश्वविद्यालय/University of Delhi दिल्ली/Delhi-110 007

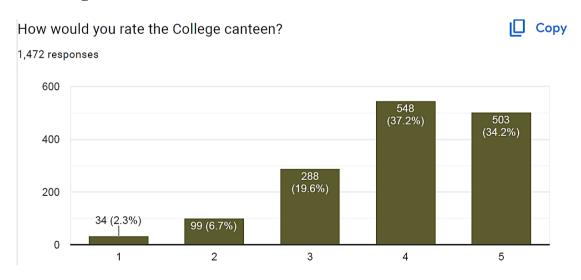


18. Availability of Primary Medical Facilities



More than 61.4% students consider that college provides above average primary medical facilities.

19. College Canteen

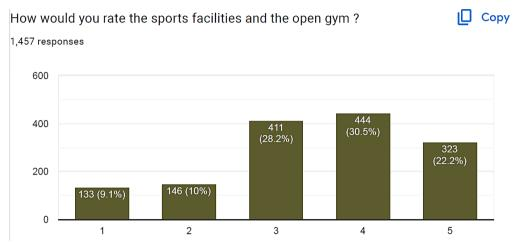


The college canteen is one of the best rated facilities with more than 71% rate the college canteen as above average.

प्राचार्या/Principal मिरांडा हारू स/Miranda House दिल्ली विश्वविद्यालय/University of Delhi विल्ली/Delhi-110 007

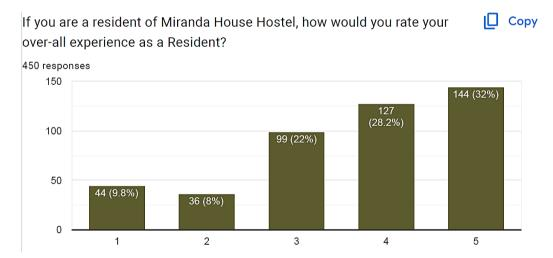


20. College Gym



The college gym is rated as above average by over 52.7% students.

21. Over-all experience as a Miranda House hostel resident



The overall response of hostel residents is positive with more than 60.2% of the students rating it as above average.

प्राचार्या/Principal मिरांडा हारूप/Miranda House दिल्ली विश्वविद्यालय/University of Delhi दिल्ली/Delhi-110 007

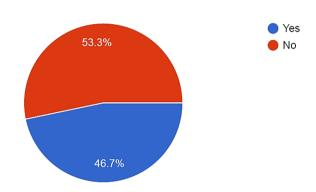


Awareness of grievance redressal, scholarship etc.

22. Awareness of various grievance redressal mechanisms

Nearly 46.7% of the respondent across courses are aware of various grievance redressal mechanisms.

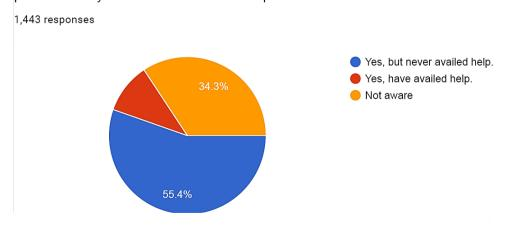
Are you aware of various grievance redressal mechanisms? 1,432 responses



23. Awareness of professionally trained guidance and counselling unit to overcome stress

More than 65.7% of the respondents are aware of that fact that the college has a guidance and counselling unit run by a professionally trained counsellor. Nearly 10.3% of the respondents have availed the help. Lower ratio of availing the help may also reflect that less number of students required that facility. So, awareness is important whether they have availed it or not.

Are you aware that there is a Guidance and Counselling Unit run by a professionally trained Counsellor to help students to over come stress.



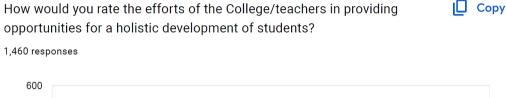
प्राचार्या/Principal मिरांडा झक्प्प/Miranda House दिल्ली विश्वविद्यालय/University of Delhi दिल्ली/Delhi-110 007

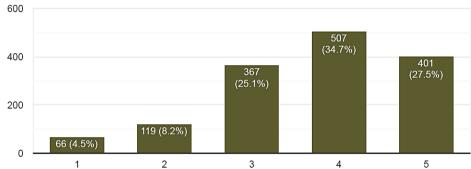


Overall development of students

24. The efforts of the College/teachers in providing opportunities for a holistic development of students

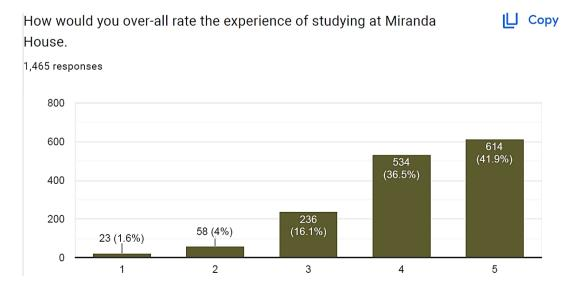
Nearly 62.2% of respondents have ranked the college/teacher initiative for the holistic development of the students as above average.





25. Overall experience studying at Miranda House

Nealy 78.4% of the respondents have ranked highly their overall experience in the college.



प्राचार्या/Principal मिरांडा हाकच्य/Miranda House दिल्ली विश्वविद्यालय/University of Delhi दिल्ली/Delhi-110 007

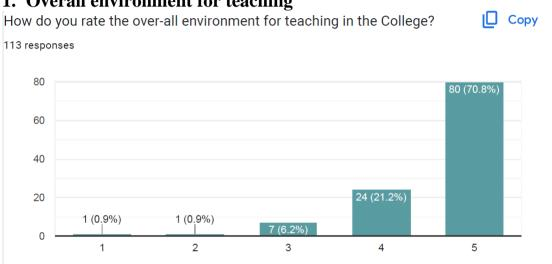


Faculties' Perception Study

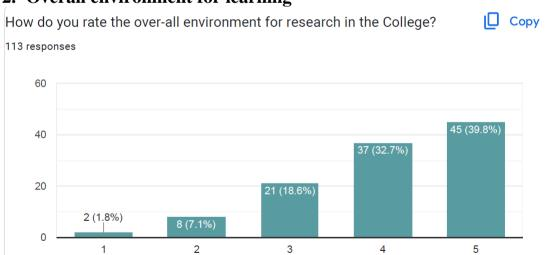
Teaching and learning

Mostly teachers are satisfied with the teaching learning process in the college and rank either 4 or 5 across departments.

1. Overall environment for teaching



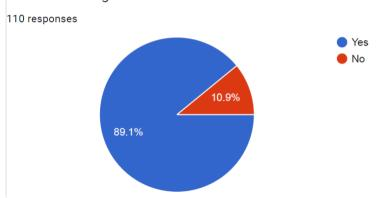
2. Overall environment for learning





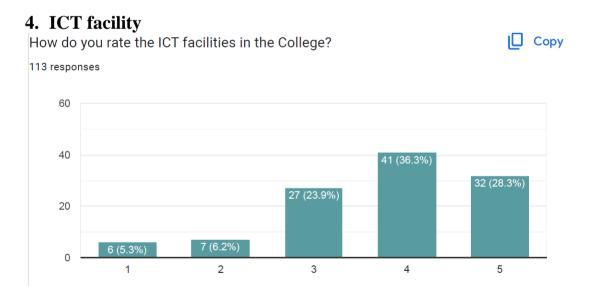
3. Inclusiveness in Decision Making

Do you feel the College Committees and Societies are inclusive in decision making?



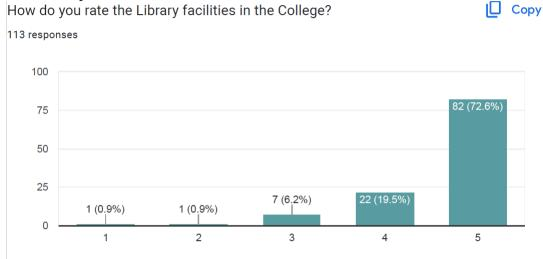
Infrastructure

Mostly teachers are satisfied with the infrastructure facility in the college and rank either 4 or 5 across departments.

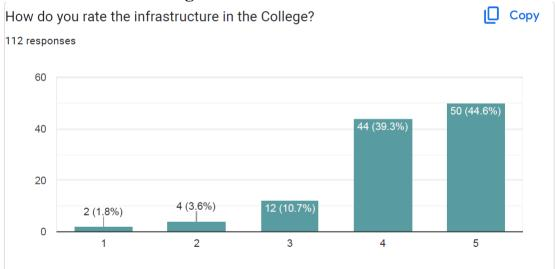




5. Library facilities



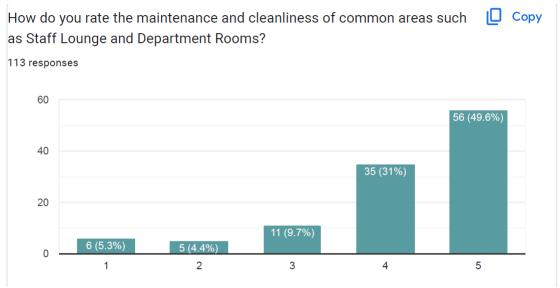
6. Infrastructure rating



7. Maintenance and Cleanliness of Teaching Space

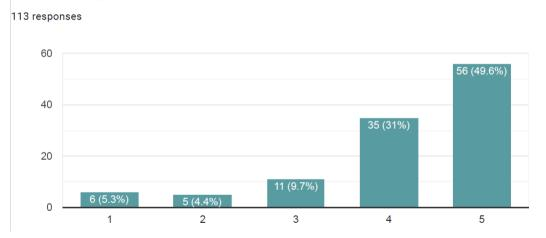
प्राचार्या/Principal मिरांडा हारूप/Miranda House दिल्ली विश्वविद्यालय/University of Delhi दिल्ली/Delhi-110 007





8. Maintenance and Cleanliness of Common Area

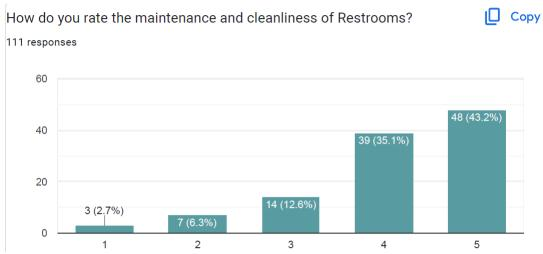
How do you rate the maintenance and cleanliness of common areas such as Staff Lounge and Department Rooms?



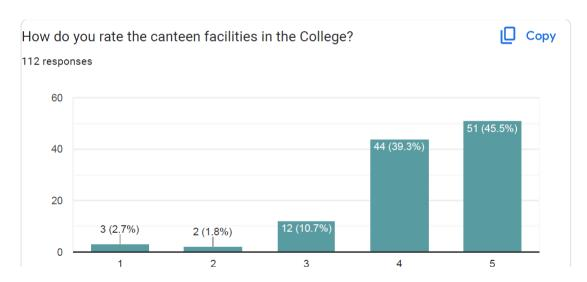
9. Cleanliness of Restrooms

प्राचार्या/Principal मिरांडा हाज्ज/Miranda House दिल्ली विश्वविद्यालय/University of Delhi दिल्ली/Delhi-110 007





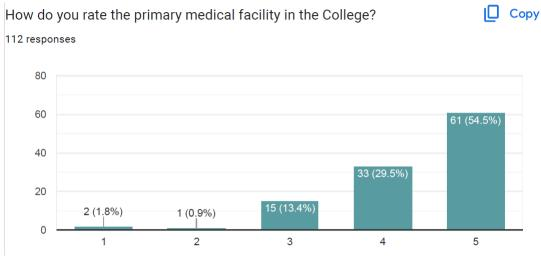
10. Canteen facilities



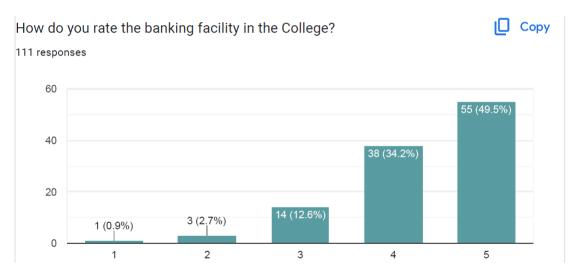
11. Primary medical facilities

प्राचार्या/Principal मिरांडा हाज्ज्ञ/Miranda House दिल्ली विश्वविद्यालय/University of Delhi दिल्ली/Delhi-110 007





12.Banking facility



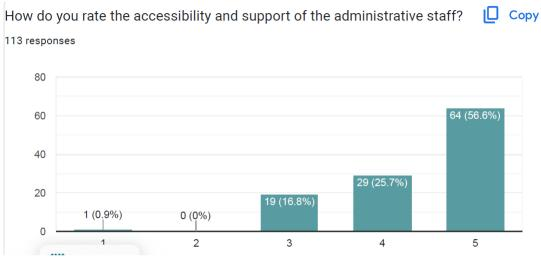
Human Resource Management

Mostly teachers are satisfied with the ongoing human resource management in the college and rank either 4 or 5 across departments.

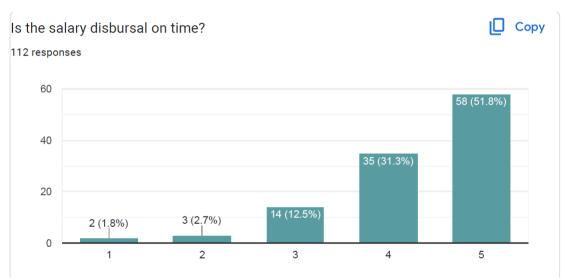
13. Accessibility and support of the administrative staff

प्राचार्या/Principal मिरांडा सन्कर्म/Miranda House दिल्ली विरविद्यालय/University of Delhi दिल्ली/Delhi-110 007





14. On-time disbursal of salary



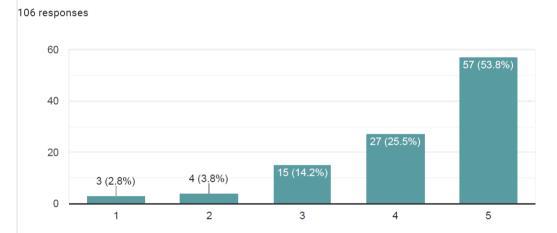
15. Promptness in processing of various allowance application

प्राचार्या/Principal मिरांडा हाम्म् Miranda House दिल्ली विश्वविद्यालय/University of Delhi दिल्ली/Delhi-110 007



How do you rate the promptness at which requests for allowances including medical, LTC etc are processed?

Сору

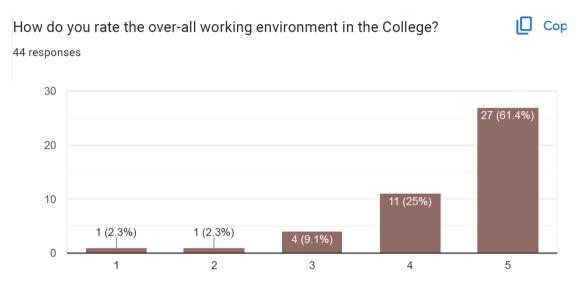




Non-Teaching Staff Perception Study

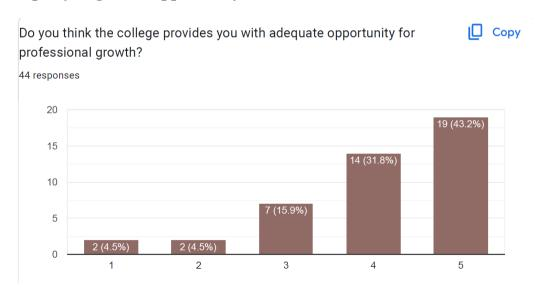
Growth Opportunities

1. Over-all environment in college



1.4% of the respondents have given highest ranking to the overall environment in the college, 5. Most of the respondents perceive the ranking above 4.

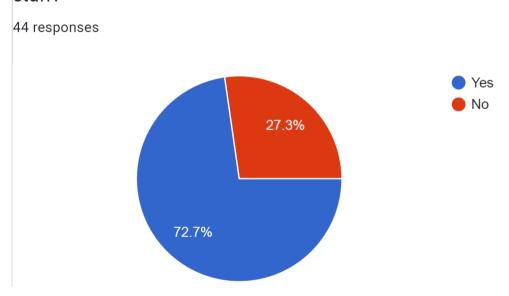
2. Adequacy of growth opportunity





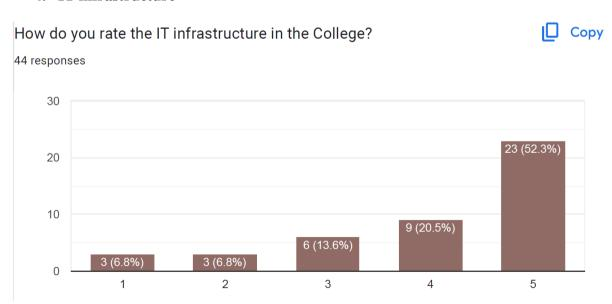
3. Skill enhancement course

Does the College organises skill enhancement courses for its support staff?



Availability of Infrastructure/facilities

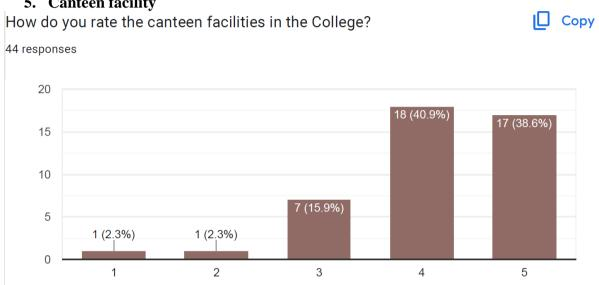
4. IT infrastructure



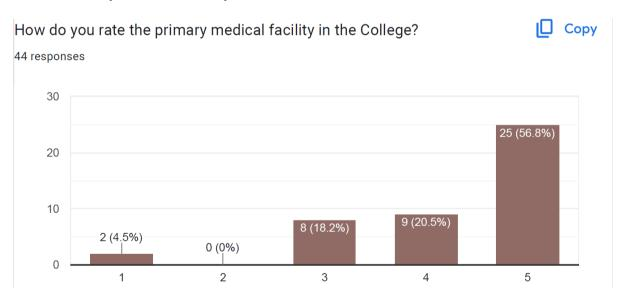
प्राचार्या/Principal मिरांडा हाक्स्स/Miranda House दिल्ली विरविद्यालय/University of Delhi दिल्ली/Delhi-110 007



5. Canteen facility

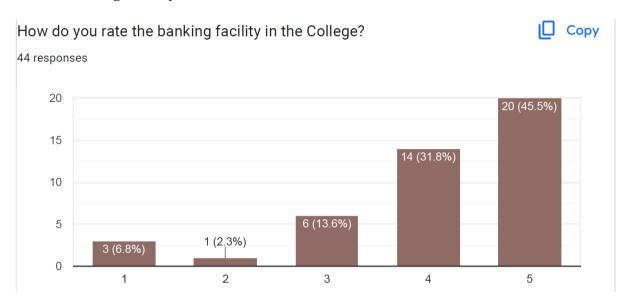


6. Primary Medical Facility

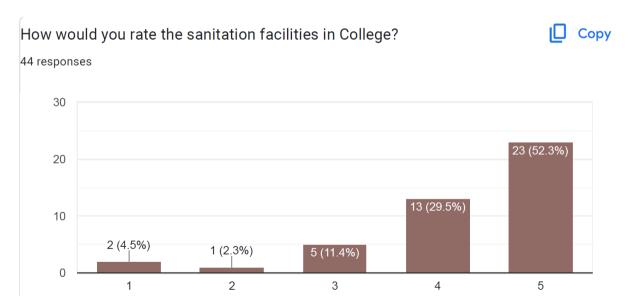




7. Banking Facility

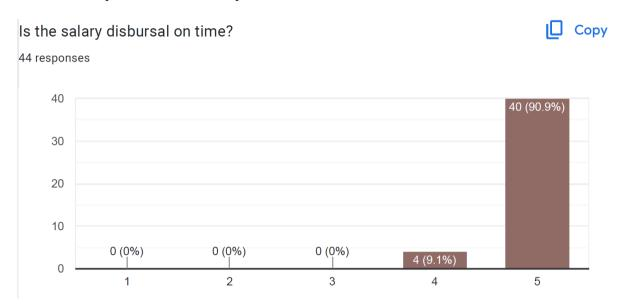


8. Washrooms and Sanitation Facility



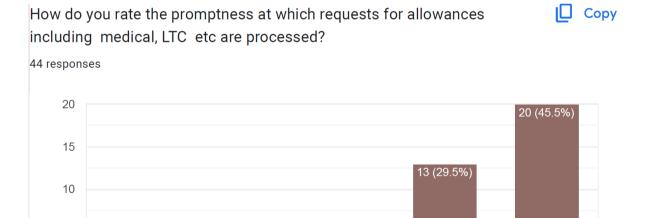


9. Timely disbursal of salary



10. Promptness in processing of allowance requests

2



6 (13.6%)

3

4

प्राचार्या/Principal मिरांडा हारू स/Miranda House दिल्ली विश्वविद्यालय/University of Delhi दिल्ली/Delhi-110 007

5

5

3 (6.8%)

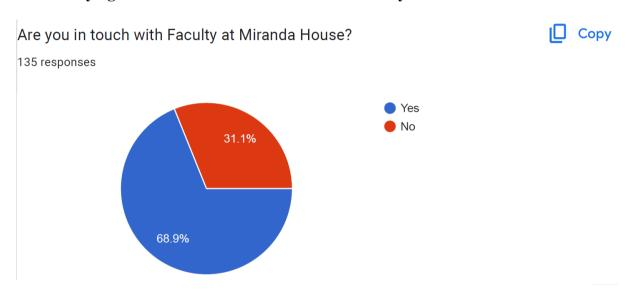
1



Alumnae Perception Study

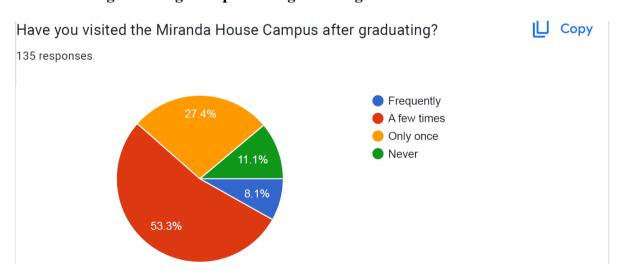
Staying connected with the college

1. Staying connected with the Mirand House Faculty



About 70 per cent of the alumnae who have graduated are connected with faculty of the college.

2. Visiting the college campus after graduating



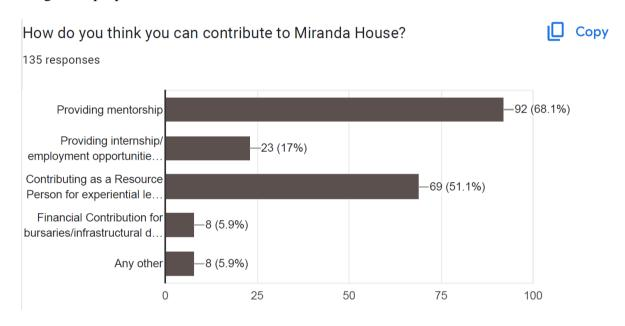
प्राचार्या/Principal मिरांडा हारूप्य/Miranda House दिल्ली विश्वविद्यालय/University of Delhi दिल्ली/Delhi-110 007



Cooperation towards rapid future growth of the college

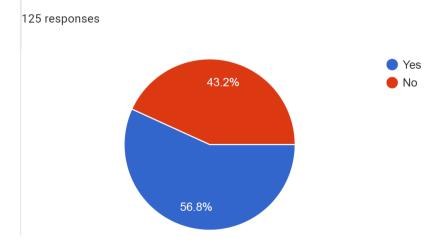
3. Contribution to Miranda House

The alumnae of the college is eager to chip in and support the college in its future growth purposes.



4. Sponsor a student

May the College contact you in case an opportunity to sponsor a student Copy at Miranda House arises?



प्राचार्या/Principal मिराडा हारूम/Miranda House दिल्ली विश्वविद्यालय/University of Delhi दिल्ली/Delhi-110 007